August 2023 | Finance Department



Town of Castle Rock CRgov.com/Finance


<u>Trish Muller</u>, CPA Finance Director

Mission

Through exceptional customer service and effective partnerships, we deliver accurate and timely financial services.

Vision

The Finance Department will provide financial solutions and services in support of the Town's vision and community objectives through: proactive education, purposeful planning, excellent communication and fiscal accountability.



How does Finance support the Town's vision and priorities?

Accounting

The Accounting Team provides financial services such as accounts payable and receivable, investments, and capital asset reporting to internal and external customers. The team ensures financial transactions are recorded in accordance with the Town's Municipal Code, Governmental Accounting Standards and in compliance with governing laws and regulations.

Budget

The Budget Team supports departments Town wide with future budgeting and financial planning to attain strategic priorities in the short and long term. The team actively monitors, analyzes and reports on Town financial activity throughout the year.

Payroll

The Payroll Team fulfills and maintains the critical role of employee compensation. Technicians responsibly process and calculate appropriate benefit and other deductions and maintain all aspects of pay. They continually learn and navigate complex federal and state payroll and tax regulations while adhering to the highest standards of confidentiality and customer service.

Revenue

The Revenue Team provides education and outstanding customer service while licensing businesses and collecting sales tax with a "home town" feel and understanding. The team works with economic development, the Downtown Development Authority and the Urban Renewal Authority to align with the Town's vision.

TOWN COUNCIL

September 19, 2023

Ordinance:

Ordinance Approving the Third Amendment to the 2023 Budget

Discussion/Direction:

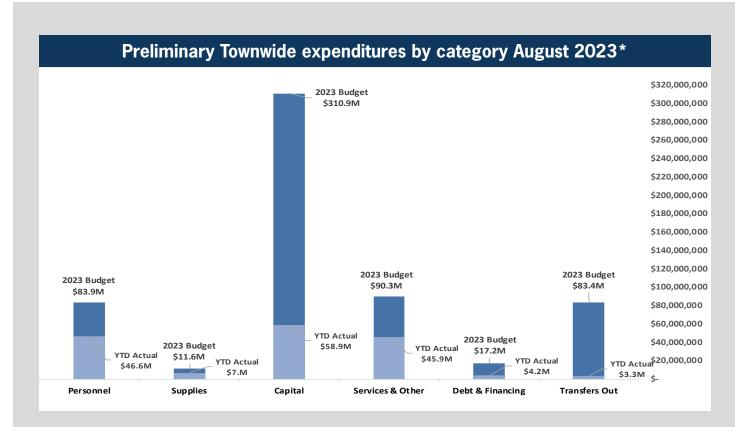
Application for the 2023 Third Quarter Council Community Grant Program, Four Applications

October 3, 2023

Discussion Direction: Introduction of the 2024 Proposed Budget

Upcoming Town Council Dates

October 17, 2023



*Latest full month numbers available

PARTNERSHIP

৻ৼ৾৻

For more information on new Castle Rock businesses, please visit www.CRgov.com

Business licenses issued August 2023



63 Total businesses licensed in August

=

28

Businesses licensed in Castle Rock



23

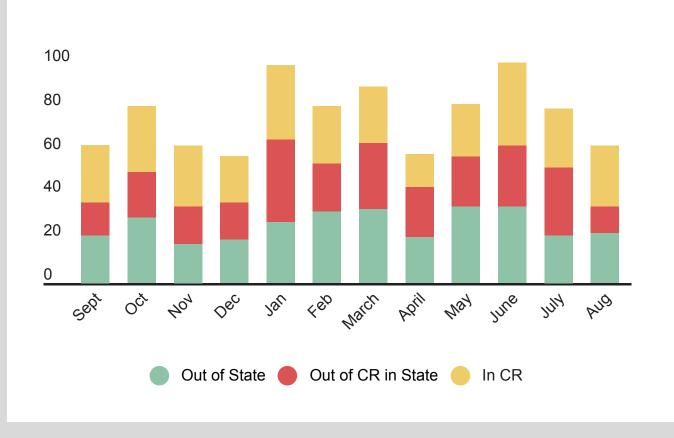
Businesses licensed out-of-state



12

Businesses licensed in CO but outside of Castle Rock

Business licenses issued per month, by area.

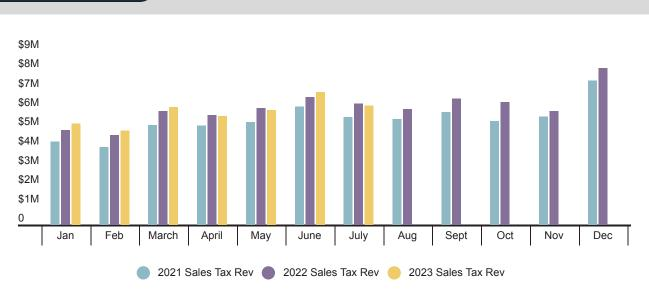


Businesses licensed in Castle Rock, August 2023 - Check them out!

Advanced Dermatology Skin Cancer	Medical		
Baby Queen LLC	Second Hand Items		
Beauty By Shawna	Hair Service		
Bonnie Kilman Photography	Photography		
<u>Cotopaxi</u>	Outdoor Gear and Clothing		
Domino's	Pizza		
Dryer Vent Wizard of Castle Rock	Dryer Vent Cleaning Repair and Maintenance		
Elk Mountain Construction	Stereo		
Front Range Attic	Hand Crafted Jewelry and Crafts		
Good 2 Go Store #715 New Owners	Gas Station and Convenience Store		
Lash Boss Beauty	Eyelash Services		
MyDermBox LLC	Cosmetic Products		
Novum Beauty	Esthetics and Skin Care		
OnPoint Entertainment	Balloons, Magic, Music Performance, Public Speaking		
Pollo Eats	Mexican Restaurant		
Reagan Cannon Consulting	Virtual Coaching, Consulting and Speaking		
Sculpted Stories Co	Jewelry and Sculptures		
Shade Solutions Colorado LLC	Awning Sales		
Simply Styled	Flooring, Counter Tops and Cabinets		
Southwest Imports	Housewares		
Stitched Timber LLC	Clothing, Jewelry and Home Decor		
Sylvie Kwedi Nolna	Airbnb		
The Links at Plum Creek New Owners	Residential Real Estate Property Management		
The Whole Yard LLC	Landscaping		
Volt Beauty	Skincare, Permanent Jewelry and Skincare Products		
Wicked Collision Center New Owners	Collision Repair		
Wing Daddy's	Chicken Wings, Boneless Wings and Tater Tots		
XtreamInternet New Owners	Internet Services		



REVENUE



As sales tax returns are due 20 days after the end of the month, this report shows the prior month's revenue.

Communicating results

Sales tax collections for July were down 2.8 percent from the previous year's month, or down \$179,291 compared to July 2022. Year-to-date (YTD) collections are up 2.2 percent compared to the same time frame in 2022. Staff will continue to monitor this very important revenue stream for the Town and inform as needed.

S
QO

Supporting	fiscal	accountability
Supporting	IISCal	accountability

\$87,137



Collected from delinquent accounts in August for the month of June.

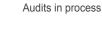
\$410,646





131





\$52,585

Audit revenue collected for the month of July

July	Gross Sales Tax Collections	Town Audit Revenue and Amounts Collected on Behalf of Others	Net Collections
2022	\$6,360,738	\$522,945	\$5,837,793
2023	\$6,181,447	\$395,293	\$5,786,154
Dollar +/-	\$(179,291)	\$(127,652)	\$(51,639)
Percent Change	-2.8%	-24.4%	-0.9%
YTD	Gross Sales Tax Collections	Town Audit Revenue and Amounts Collected on Behalf of Others	Net Collections
YTD 2022 YTD		Revenue and Amounts Collected	
	Tax Collections	Revenue and Amounts Collected on Behalf of Others	Collections
2022 YTD	Tax Collections \$40,197,934	Revenue and Amounts Collected on Behalf of Others \$2,562,630	Collections \$37,635,304